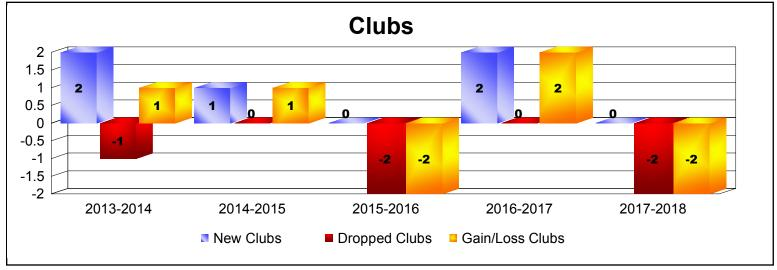
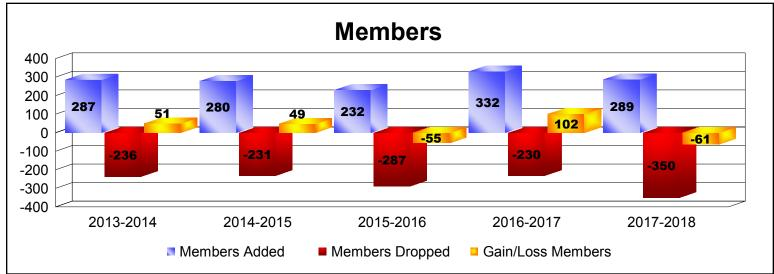
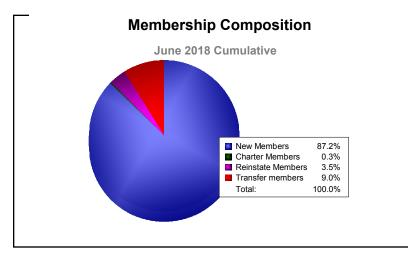
District 4 L4

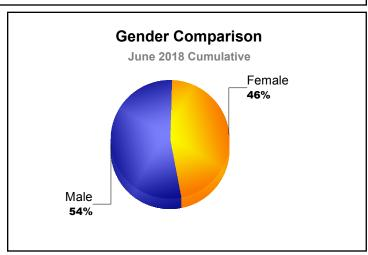
As of June 2018 Cumulative

Year	New Clubs	Dropped Clubs	Gain/ Loss Clubs	New Members	Charter Members	Reinstate Members	Transfer Members	Total Member Added	Total Members Dropped	Gain/ Loss Members
2013-2014	2	-1	1	225	44	14	4	287	-236	51
2014-2015	1	0	1	240	28	7	5	280	-231	49
2015-2016	0	-2	-2	213	0	9	10	232	-287	-55
2016-2017	2	0	2	253	68	8	3	332	-230	102
2017-2018	0	-2	-2	252	1	10	26	289	-350	-61
Average	1	-1	0	237	28	10	10	284	-267	17









MBR0065 Page 1 of 1 8/27/2018 9:26:46AM